Olle Matsson

Elucidation of reaction mechanisms using kinetic isotope effects of short-lived radionuclides

Abstract The use of the short-lived radionuclides ¹¹C and ¹⁸F for the elucidation of organic reaction mechanisms is described. Examples of the different mechanistic problems that are discussed include concerted *vs.* stepwise base catalysed elimination (E2 or E1cB) and finding the rate limiting step for nucleophilic aromatic substitution (S_NAr). The use of radionuclides to learn details about transition state structure for concerted nucleophilic aliphatic substitution (S_N2) is also described.

Key words carbon-11 • fluorine-18 • kinetic isotope effect • reaction mechanism • short-lived radionuclide

Kinetic isotope effects

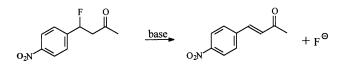
Kinetic isotope effects (KIEs) [9] are the effects on chemical reaction rates caused by isotopic substitution in the reacting system. KIEs report on bonding changes to the isotopic atom(s) when going from reactant state to transition state (TS). KIE studies are therefore of great use in solving mechanistic problems such as:

- (i) concerted or stepwise reaction?
- (ii) which is the rate limiting step of the reaction?
- (iii) what are the structural features of the activated complex in the TS?

Short-lived radionuclides

Accelerator-produced short-lived radionuclides are used in labelling a variety of organic compounds that are used in PET-investigations in biomedical research and clinical diagnosis. Commonly used isotopes are ¹¹C (half-life 20.4 min) and ¹⁸F (half-life 110 min) [2, 3].

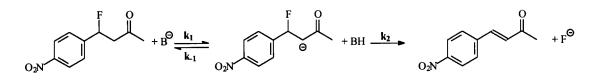
Since KIEs for carbon are very small it is advantageous to use 11 C in combination with 14 C in order to maximize the KIE by the increased mass ratio [1]. Furthermore, KIEs for the element fluorine may be determined by using 18 F in combination with 19 F [8]. This is actually the only possible way to determine fluorine KIEs since 19 F is the only isotope that occurs naturally.



Scheme 1. The base catalyzed elimination reaction of HF from a fluorobutanone.

O. Matsson Uppsala University, Institute of Chemistry, P.O. Box 531, SE-751 21 Uppsala, Sweden, Tel.: +46 18/ 471 3797, Fax: +46 18/ 512 524, e-mail: olle.matsson@kemi.uu.se

Received: 27 July 2001, Accepted: 23 October 2001



Scheme 2. The stepwise E1cB_{ip} mechanism for base catalyzed elimination reaction of HF from a fluorobutanone.

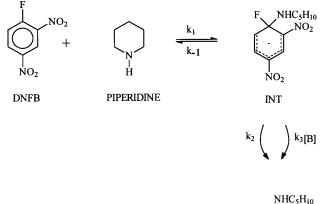
One drawback of these short-lived isotopes in KIE studies is the experimental inconvenience caused by the short halflife. As Joliot and Curie [5] noted in the publication of the first case of artificial radioactivity that: "Of course, the chemical reactions must be completed in a few minutes, before the activity has disappeared". Another crucial consideration is radiation protection since these isotopes decay by positron emission yielding high energy gamma radiation by annihilation.

Mechanistic applications [6]*

Concerted or stepwise reaction

Elimination of hydrogen fluoride from the fluoroketone shown in Scheme 1 is catalyzed by an antibody and by bases such as acetate ion [11].

The observation of a significant primary deuterium KIE rules out the stepwise E1 mechanistic alternative [11, 12]. The mechanism is thus either concerted (E2) or stepwise (E1cB). Using the leaving group KIE as a mechanistic probe helps to discriminate between these alternatives. A significant but rather small F KIE of 1.0047 ± 0.0012 , which is consistent with the E2 as well as the E1cB_{ip} mechanisms, was observed [12]. However, by using a double isotopic fractionation methodology to determine the F KIE for a substrate where deuterium has been substituted for leaving protium in the 3-position, it was possible to show that the mechanism was stepwise, see Scheme 2. The deuterium substitution selectively slows down the reversal to reactant (k₁) thus making fluoride detachment less rate limiting.





Scheme 3. Simplified mechanism for the S_NAr reaction of dinitrofluorobenzene with piperidine.

The observed value of 1.0009 ± 0.0010 for the F KIE for the deuterated substrate, therefore, provides very strong evidence in favour of the stepwise mechanism.

Rate limiting step of a reaction

Nucleophilic aromatic substitution on activated substrates proceeds by a stepwise addition-elimination mechanism (Scheme 3). Depending on the reaction conditions (nucleophile, substrate structure, solvent) the addition of the nucleophile or the detachment of the leaving group may be rate limiting [13]. As a model system the reaction of 2,4dinitrofluorobenzene with piperidine in tetrahydrofuran at 30°C was employed. The observation of a significant F KIE, $k_{18}/k_{19} = 1.0262 \pm 0.0007$, for isotopically labelled leaving group demonstrates that the elimination step is rate limiting in this case [8]. This value is close to the estimated maximum for complete cleavage of a C-F bond. By changing the solvent to acetonitrile, it was possible to induce a switch to rate limiting nucleophile addition, as demonstrated by the vanishing F KIE ($k_{18}/k_{19} = 0.9982 \pm 0.0004$) [10].

Structure of the transition state

Isotope effects arising from labelling the incoming group of a nucleophilic substitution reaction are interesting since they would provide information concerning the amount of bond formation of the new bond in the TS. These effects are very small due to the balance between an inverse zero point energy contribution from the bond forming process and a normal imaginary frequency ratio. This is therefore an ideal case to utilize the fact that the carbon KIEs are maximized by using ¹¹C/¹⁴C. The S_N2 reactions between a series of *p*-substituted benzyl chlorides and carbon labelled cyanide ion, were chosen as model system in this study [7]. Table 1 shows the results including the literature data for the chlorine leaving group KIEs [4].

Taking the possible range for the carbon incoming group and chlorine leaving group KIEs into consideration, these results show that the amount of bond formation in the transition state is almost constant for the three substrates (the change is 2.4% of the maximum). The amount of bond breaking, however, varies considerably (17%) from the methyl- to the chloro-substituted substrate [7].

Table 1. Incoming group carbon [7] and leaving group chlorine [4] KIEs for the S_N^2 reaction of *para*-substituted benzyl chlorides with cyanide ion in 20% aqueous dimethyl sulphoxide at 30.00°C.

para-substituent	k_{11}/k_{14}	k ₃₅ /k ₃₇
CH ₃ H	1.0104 1.0105	1.0079 1.0072
Cl	1.0070	1.0060

Conclusion

The short-lived radionuclides ¹¹C and ¹⁸F may be utilized to determine kinetic isotope effects with high enough accuracy for various types of mechanistic assignments.

Acknowledgements I thank former and present PhD-students Dr. Svante Axelsson, Dr. Jonas Persson, Fil.lic. Per Ryberg and Ms Susanna MacMillar for their contribution to this project. I also thank Prof. Ken Westaway and Prof. Piotr Paneth for a very creative collaboration over the years. Prof. Bengt Långström and the Uppsala University PET-Center are gratefully acknowledged for the excellent facilities placed at our disposal. The project has been financially supported by the Swedish Natural Science Research Council.

* The labelling syntheses for the specific examples discussed are described in the original papers cited.

References

- Axelsson S, Långström B, Matsson O (1987) ¹¹C/¹⁴C kinetic isotope effects. J Am Chem Soc 109:7233–7235
- Brennan MB (1996) Positron emission tomography merges chemistry with biological imaging. C&EN 19;2:26–33
- Fowler JS, Wolf AP (1997) Working against time: rapid radiotracer synthesis and imaging the human brain. Acc Chem Res 30:181–188
- Hill JV, Fry AJ (1962) Chlorine isotope effects in the reactions of benzyl and substituted benzyl chlorides with various nucleophiles. J Am Chem Soc 84:2763–2769

- 5. Joliot F, Curie I (1934) Artificial production of a new kind of radioelement. Nature 133:201–202
- Matsson O, Axelsson S, Hussénius A, Ryberg P (1999) Mechanistic use of short-lived radionuclides in organic and bioorganic chemistry. Acta Chem Scand 53:670–679
- 7. Matsson O, Persson J, Axelsson BS, Långström B, Fang Y, Westaway KC (1996) Using incoming group $^{11}C/^{14}C$ kinetic isotope effects to model the transition states for the S_N2 reactions between *para*-substituted benzyl chlorides and labelled cyanide ion. J Am Chem Soc 118:6350–6354
- Matsson O, Persson J, Axelsson S, Långström B (1993) Fluorine kinetic isotope effects. J Am Chem Soc 115:5288–5289
- 9. Melander L, Saunders WH (1980) Reaction rates of isotopic molecules. Wiley Interscience, New York
- Persson J, Axelsson S, Matsson O (1996) Solvent dependent leaving group fluorine kinetic isotope effect in a nucleophilic aromatic substitution reaction. J Am Chem Soc 118:20–23
- Romesberg FE, Flanagan ME, Uno T, Schultz PG (1998) Mechanistic studies of an andibody-catalyzed elimination reaction. J Am Chem Soc 120:5160–5167
- Ryberg P, Matsson O (2001) The mechanism of base-promoted HF elimination from 4-fluoro-4-(4'-nitrophenyl)butan-2-one: A multiple isotope effect study including the leaving group ¹⁸F/¹⁹F KIE. J Am Chem Soc 123:2712–2718
- 13. Terrier F (1991) Nucleophilic aromatic displacements: the influence of the nitro group. VCH, New York